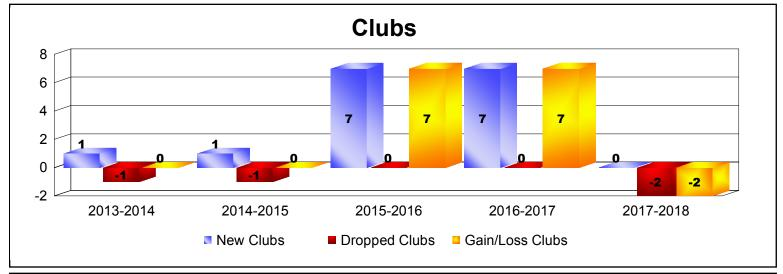
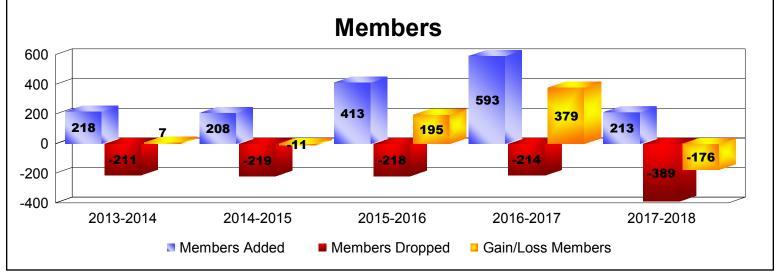
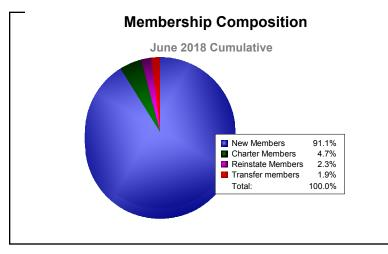
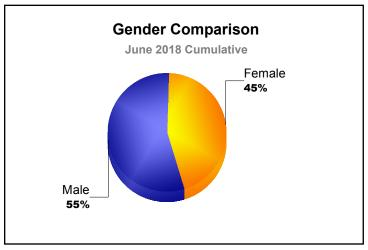
District 4 C4 As of June 2018 Cumulative

Year	New Clubs	Dropped Clubs	Gain/ Loss Clubs	New Members	Charter Members	Reinstate Members	Transfer Members	Total Member Added	Total Members Dropped	Gain/ Loss Members
2013-2014	1	-1	0	140	45	12	21	218	-211	7
2014-2015	1	-1	0	154	40	5	9	208	-219	-11
2015-2016	7	0	7	217	186	5	5	413	-218	195
2016-2017	7	0	7	224	360	3	6	593	-214	379
2017-2018	0	-2	-2	194	10	5	4	213	-389	-176
Average	3	-1	2	186	128	6	9	329	-250	79









MBR0065 Page 1 of 1 8/27/2018 9:20:53AM